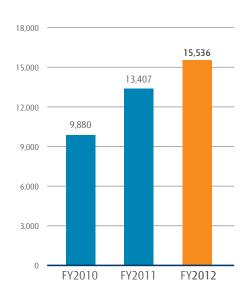
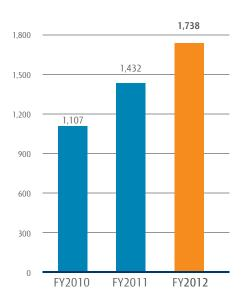
## **Key Financial Information**

(in HK\$ millions)

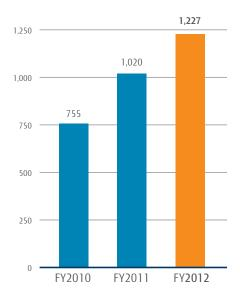
### **Consolidated Turnover**



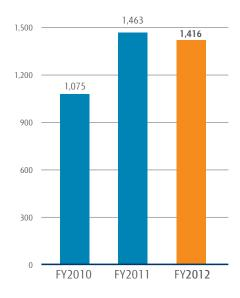
### **Consolidated EBIT**



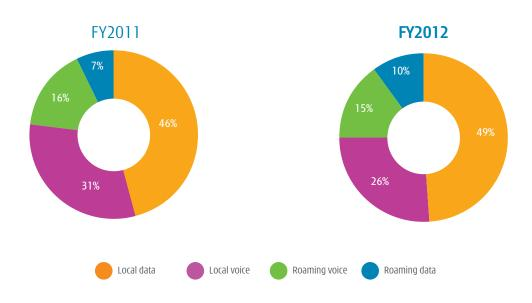
# Profit Attributable to Shareholders of the Company



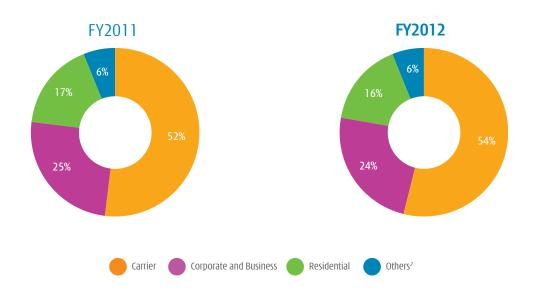
### Free Cashflow (EBITDA less CAPEX)



## Mobile Service Revenue <sup>1</sup> Mix by Segments



## Fixed-line Revenue Mix by Segments



<sup>&</sup>lt;sup>1</sup> Mobile service revenue excludes revenues generated from hardware sales.

<sup>&</sup>lt;sup>2</sup> Others include revenue from interconnection charges and data centres.